

BEAUTY – COMPOSE IT !



NATURAL ELEGANCE

Two simple steps – layers like in nature – brilliant results

Easy to learn

For several decades dentists have used an industry standard designed to facilitate communication of shades from a chairside perception to the technician's workbench. According to this standard, dentists first select a matching shade, apply it and polish it, and then check whether it really matches the tooth. Changes at this point would require re-doing the entire restoration.

The Amaris shade system invites to think differently: the shade impression is developed "as you go". Getting it right requires almost no experience – simply follow the instructions – and enjoy the results! Dentine shines through enamel – together they define the optical appearance of the tooth. Amaris offers a shade system which follows this natural principle and reduces aesthetic direct restoration to two simple steps.

The base shades O1 to O5 and O Bleach

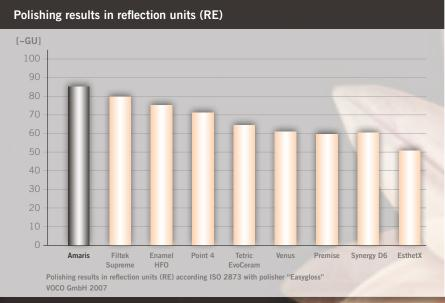
The opaque base shades cover the entire shade range of dentine. The dentist selects the matching base shade with the help of a shade guide, and applies and cures this material in the first restorative step in the dentine area. The base shade is also used to create mamelons.

The enamel shades TN, TL and TD

In the second step, the selected base shade is either confirmed or adjusted. If the base shade already matches the tooth shade, it is confirmed using the enamel shade TN (Translucent neutral). If the base shade appears lighter than the tooth, it can be darkened using the enamel shade TD (Translucent dark). If the base shade appears too dark, it can be lightened using the enamel shade TL (Translucent light).

The special shades HT and HO

For special effects Amaris offers two flowable special shades. HT (High translucent) allows to create stunning visual depth and is ideal for very translucent incisal edges. HO (High opaque) is a flowable shade which allows to mask discolourations or to prevent the shining-through of the dark oral cavity.



Filtek Supreme, Enamel HFO, Point 4, Tetric EvoCeram, Venus, Premise, Synergy D6, EsthetX are not registered trademarks of VOCO GmbH

SIMPLY BEAUTIFUL

Handling and polishing

The base and enamel shades have a non-sticky smooth consistency which allows to spread out the material even to fine layers. The material follows the instrument and does not pull itself back. Amaris has an excellent polishability, and the restorations will become invisible. Natural fluorescence and high colour stability maintain this result long-term.

Natural fluorescence:

Indications

- Aesthetic restoration of class III, IV and V cavities in anterior teeth
- Aesthetic restoration of class I, II and V cavities in posterior teeth
- Reconstruction of traumatically damaged anterior teeth
- Direct and indirect composite veneers and facing of discoloured anterior teeth
- Shape and shade correction for improved aesthetics
- Repairing highly aesthetic porcelain, ٠ e.g. veneers
- Splinting of anterior teeth

Advantages

- Two simple steps, perfect results
- Layering like in nature: shades are created from the inside of the tooth
- Easy to learn, fast aesthetic results
- Intuitive approach, no preconceived shades
- Non-sticky consistency is ideal for modelling and shaping
- Long resistance to ambient and chair light
- Optimal polishability
- Natural fluorescence and high colour stability
- Good chameleon effect for invisible restorations

Natural tooth Filtek Supreme Natural tooth Amaris Natural tooth Synergy D6

Only fluorescence that is comparable to natural tooth substance yields a visual depth effect which is perceived as brilliance and vitality

BEAUTIFULLY SIMPLE

Restoration of a Class II cavity after fracture of an amalgam filling in tooth 45



Fractured occlusaldistal amalgam filling in tooth 45



Finished, polished restoration (vestibular view)



Placement of rubber dam and removal of remaining amalgam. Situation after complete excavation



Finished restoration from occlusal 29



Opaque dentine base layer applied in increments



Final layer with translucent enamel shade

Replacement of a composite filling (Class II cavity) in tooth 25



Insufficient mod composite restoration in tooth 25



Situation after removal of the filling and complete excavation



Incremental layers of opaque dentine base shade



Final layer with translucent enamel shade

Source

Assistant Professor Andreas Braun, DMD Felix Krause, DMD

Peridontology, Conservative and Preventative Dentistry Clinic, Centre for Dental and Oral Medicine, Rheinische Friedrich-Wihelms University of Bonn, Welschnonnen St. 17, 53111 Bonn, Germany



Finished, polished restoration



CLINICAL CASE

Restoration of a class IV cavity



Initial situation: incisal fracture in teeth $11 \ \mbox{and} \ 21$



Conditioning the tooth substance with 37 % phosphoric acid

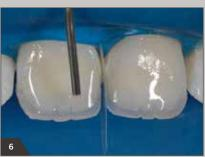




Application of Amaris TL to reconstruct the palatal enamel portion



Modelling the dentine and mamelons with Amaris O1



Creating mamelons with a natural appearance through light pigmentation with Amaris Flow HO



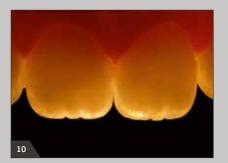
Completed anterior restoration



Anterior restorations indistinguishable from the natural teeth Source: Dr. Sanzio Marques, Passos / Brasil



Forming the incisal edges with the highly translucent Amaris Flow HT



Natural opalescence and translucency of the restorations



High gloss polish of the restoration



Fluorescence like with natural teeth



mm

Presentation Amaris®

AIIIdIIS	
REF 1930	Set syringe 8 \times 4 g (01, 02, 03, 04, 05, TL, TN, TD), Amaris Flow syringe 2 \times 1.8 g (HT, HO), accessories
REF 1931	Set + bond syringe 8×4 g (01, 02, 03, 04, 05, TL, TN, TD), Amaris Flow syringe 2×1.8 g (HT, HO) + Futurabond NR <i>SingleDose</i> 50 pcs., accessories
REF 1932	Set syringe 5×4 g (O1, O2, TL, TN, TD)
REF 1949	Starter set Caps 32 \times 0.25 g (01, 02, 03, 04, 05, TL, TN, TD), Amaris Flow syringe 2 \times 1.8 g (HT, HO), accessories
REF 1950	Set Caps 128 \times 0.25 g (16 each 01, 02, 03, 04, 05, TL, TN, TD), Amaris Flow syringe 2 \times 1.8 g (HT, HO), accessories
REF 1969	Shade guide
REF 9301	Dispenser – Caps
REF 2144	Application cannulae type 44, 100 pcs.

Amaris [®] Gingi	aris® Gingiva		
REF 1970	Set syringe 4 g base shade nature, syringe 3×1.2 g opaquers (white, light, dark), accessories		
REF 1971	Syringe 4 g nature		
REF 2147	Application cannulae type 45, 100 pcs.		
REF 2309	Disposable brushes for dental brush holder, 100 pcs.		
REF 2338	Brush holder for VOCO disposable dental brushes and Micro Tim. 5 pcs.		

Amaris®

Base shade		
Opaque	Syringe 4 g	Caps 16 × 0.25 g
01	REF 1933	REF 1953
02	REF 1934	REF 1954
03	REF 1935	REF 1955
04	REF 1936	REF 1956
05	REF 1937	REF 1957
O Bleach	REF 1938	REF 1958
Enamel shade		
Translucent	Syringe 4 g	Caps 16 × 0.25 g
Light, TL	REF 1940	REF 1960
Neutral, TN	REF 1941	REF 1961
Dark, TD	REF 1942	REF 1962

Amaris[®] Flow

Special shade	Syringe 2 × 1.8 g	
High translucent, HT	REF 1945	
High opaque, HO	REF 1946	

VOCO GmbH Anton-Flettner-Straße 1-3 27472 Cuxhaven Germany

Freecall: 00 800 44 444 555 Fax: +49 (0) 4721-719-140

info@voco.com www.voco.dental



